

A new age, the short-age

Marketing Communication

June 2022

Agri Commodity Markets Research

Carlos Mera
Head of Agri Commodity Market Research
carlos.mera@rabobank.com



Record agri commodity prices



S&P GS Agri Index

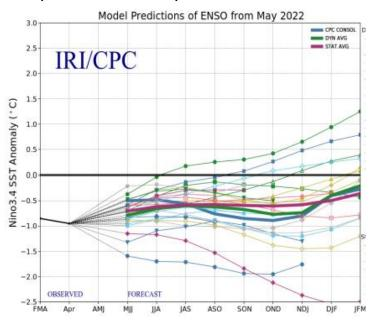


Source: BBG, Rabobank 2022

Global weather is atrocious



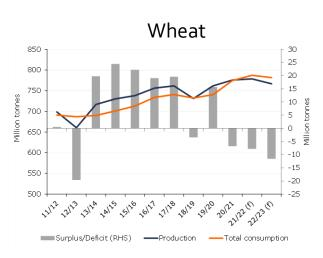
La Niña is active and expected to slowly weaken

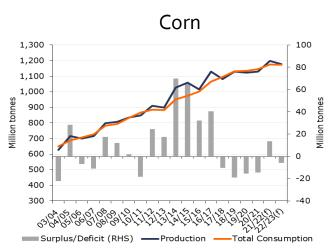


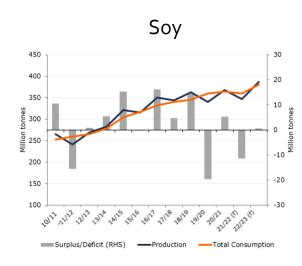
Source: NOAA, USDA, Rabobank 2022

And supply/demand balance sheets in deficit





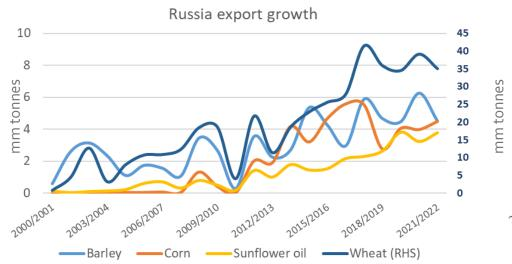


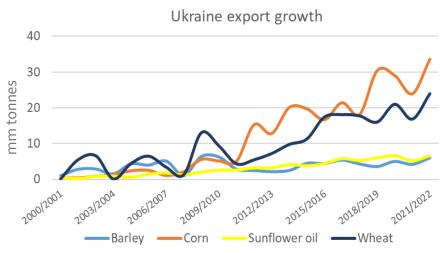


Source: USDA, Rabobank 2022

Ukraine was a growing agricultural powerhouse



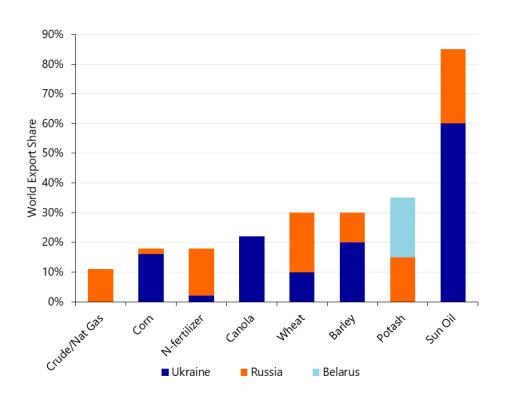




Source: USDA, Rabobank 2022

Russia and Ukraine are dominating in a few agri commodities and fertilisers



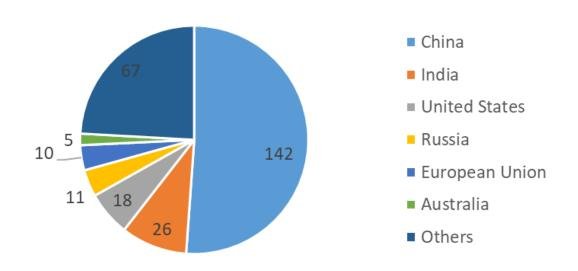


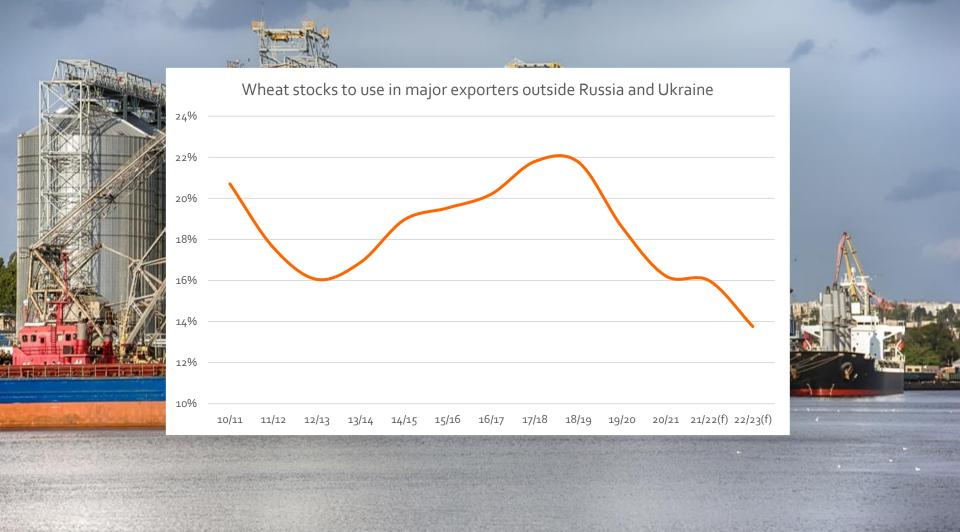
Source: USDA, Rabobank 2022 RaboResearch ACMR

Not a lot of wheat stocks to replace Ukraine Wheat (a drop of 10-12m tonnes in the coming season)




Wheat ending stocks 2021/22: 278mmt

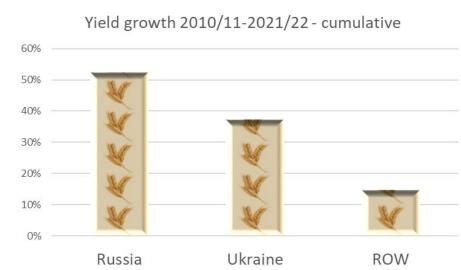




Russia and Ukraine were key growth areas before the war

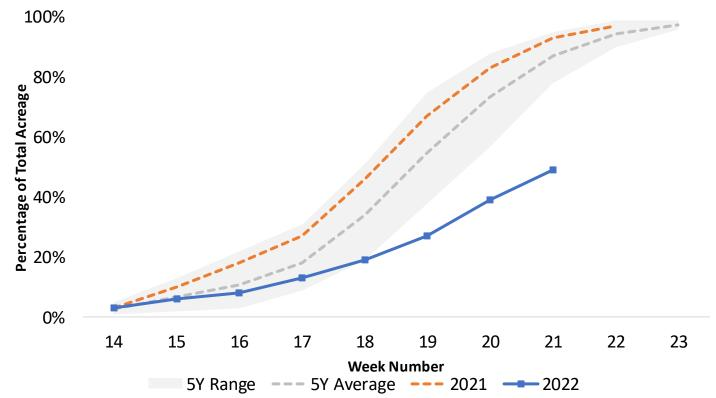






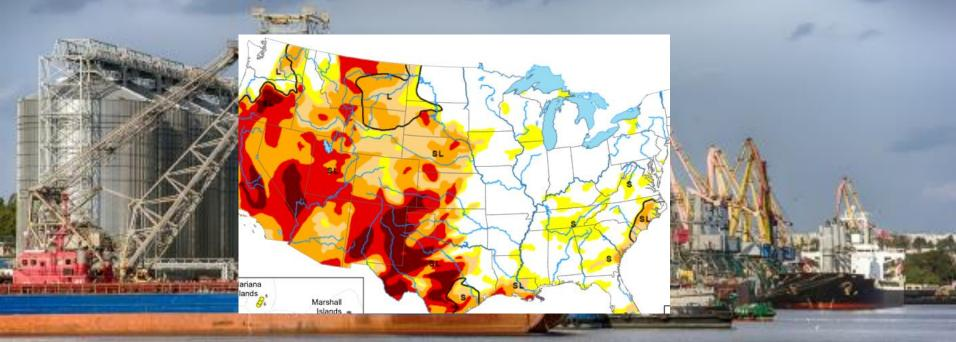
Good/excellent wheat ratings in the





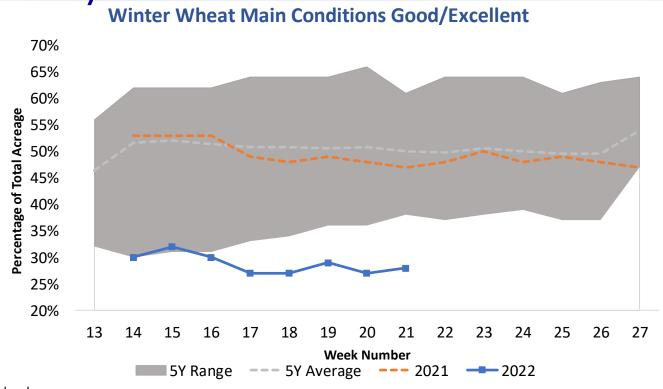


Good/excellent wheat ratings in the US are very low.



Source: USDA, Rabobank 2022 RaboResearch ACMR Good/excellent wheat ratings in the US are very low.

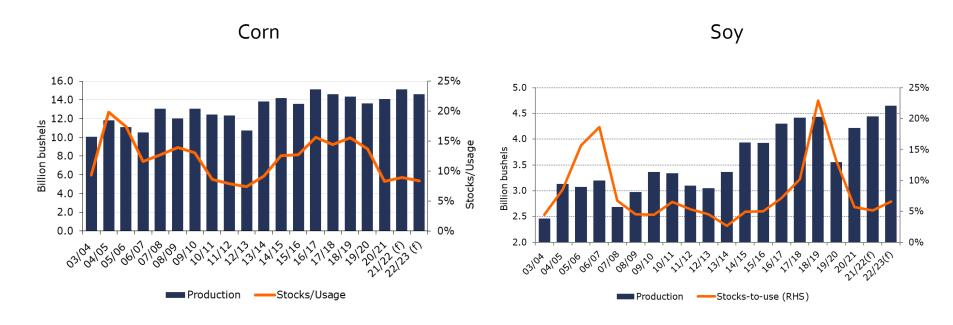




Source: USDA, Rabobank 2022 RaboResearch ACMR

Fertiliser prices favouring US soy plantings

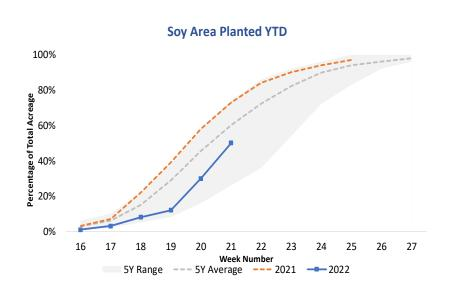


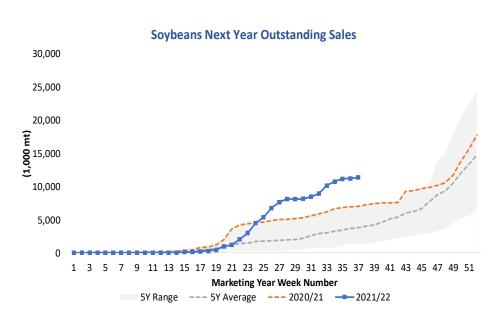


US soy plantings recovering but risks persist



14

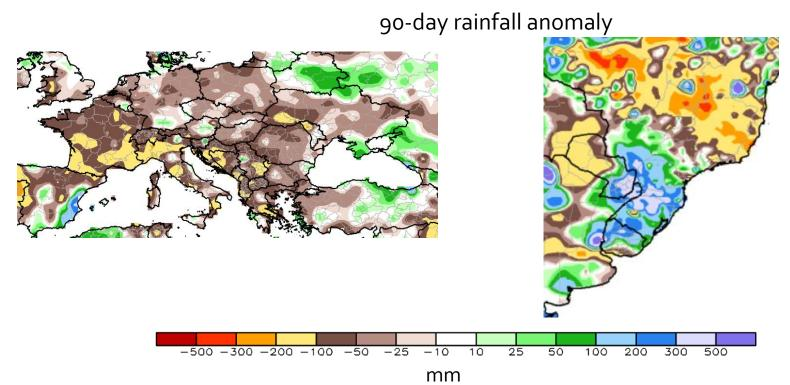




Source: USDA, Rabobank 2022

EU and South American crops are also under stress



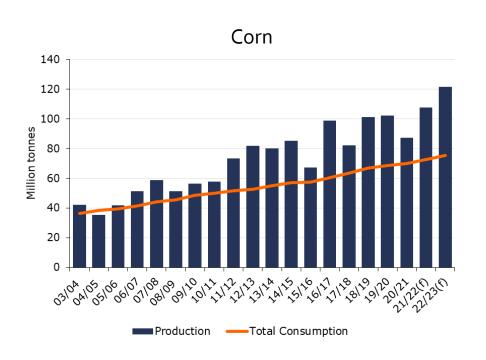


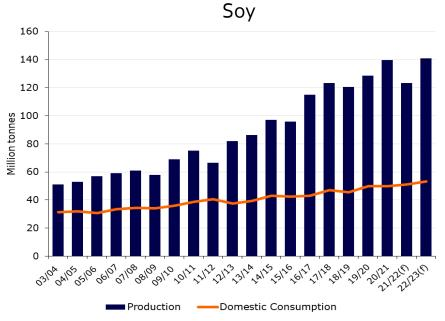
Source: NOAA, Rabobank 2022

Brazil weather limited crops in 2021/22



16

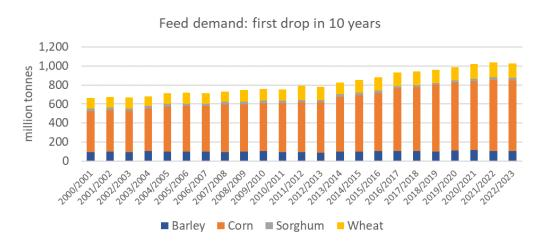


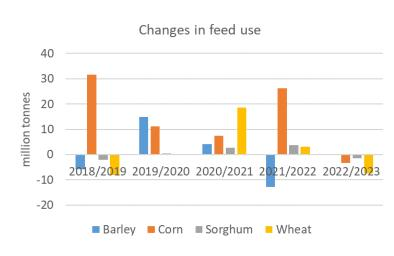


Source: USDA, Rabobank 2022

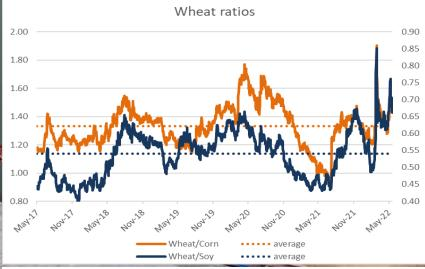
First drop in feed demand in 10 years



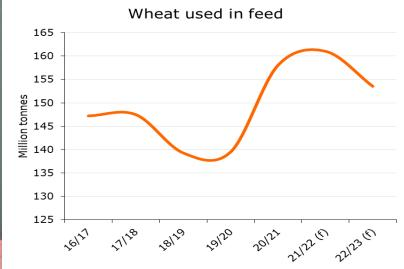




Source: USDA, Rabobank 2022





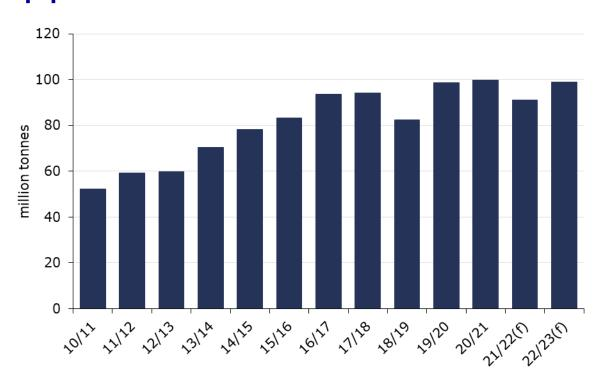




China's import demand for soybeans is capped

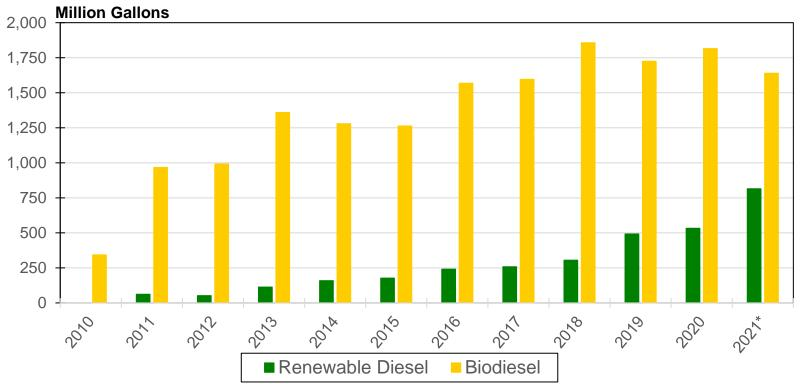


19



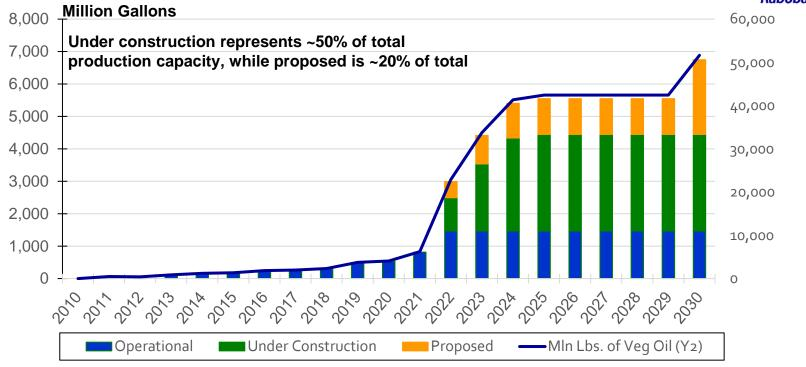
US Biodiesel Volumes Are Topping Out, while Renewable Diesel is Growing





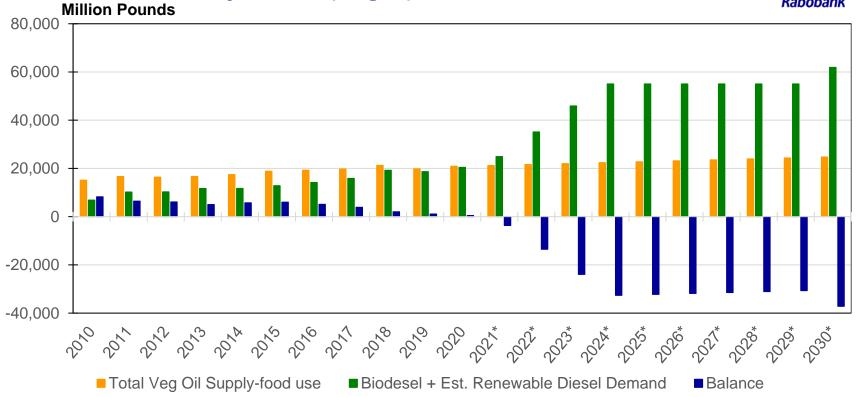
Rapid Growth in U.S. Renewable Diesel Production Capacity in the Next Three Years





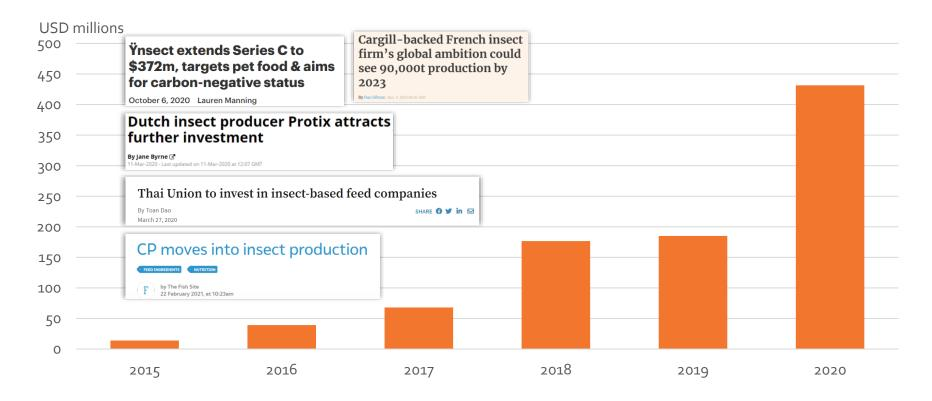
U.S. is Experiencing a Vegetable Oil Supply Deficit and Renewable Diesel is just Ramping Up







Exponential increase in capital flowing to insect farming companies



Source: Crunchbase, Dealroom, Industry media, Rabobank 2021



Global market potential of half a million metric ton for insect protein as a pet food and animal feed ingredient

				Animal feed			
		Total	Pet food	Aquaculture	Poultry - Layers	Poultry - Broilers	Piglets
					<u>e</u>		
Estimated market size (metric tons)	Scale-up phase: EUR 3,500–EUR 5,500/metric ton	120,000	65,000	20,000	20,000	10,000	5,000
	Wider-use period: EUR 2,500–EUR 3,500/metric ton	200,000	85,000	55,000	30,000	20,000	10,000
	Maturity phase: EUR 1,500-EUR 2,500/metric ton	500,000	150,000	200,000	70,000	50,000	30,000

Source: Rabobank 2021

Conclusions



- Prices at record levels are unlikely to come back down unless there is a cease of hostilities in Ukraine (unlikely)
- Stock situation is tight, especially for wheat
- Weather might not improve until La Niña goes away
- Demand for biodiesel is explosive
- Demand for feed is more flexible, especially given the drop in living standards

Disclaimer

Non Independent Research

This document is issued by Coöperatieve Rabobank U.A. incorporated in the Netherlands, trading as "Rabobank" ("Rabobank") a cooperative with excluded liability. The liability of its members is limited. Authorised by De Nederlandsche Bank in the Netherlands and regulated by the Authoriteit Financiële Markten. Rabobank London Branch (RL) is authorised by De Nederlandsche Bank, the Netherlands and the Prudential Regulation Authority, and subject to regulation by the Financial Conduct Authority and limited regulation by the Prudential Regulation Authority. Further details are available on request. RL is registered in England and Wales under Company no. FC 11780 and under Branch No. BR002630. This document is directed exclusively to Eligible Counterparties and Professional Clients. It is not directed at Retail Clients.

This document does not purport to be impartial research and has not been prepared in accordance with legal requirements designed to promote the independence of Investment Research and is not subject to any prohibition on dealing ahead of the dissemination of Investment Research. This document does NOT purport to be an impartial assessment of the value or prospects of its subject matter and it must not be relied upon by any recipient as an impartial assessment of the value or prospects of its subject matter. No reliance may be placed by a recipient on any representations or statements made outside this document (oral or written) by any person which state or imply (or may be reasonably viewed as stating or implying) any such impartiality.

This document is for information purposes only and is not, and should not be construed as, an offer or a commitment by RL or any of its affiliates to enter into a transaction. This document does not

This document is for information purposes only and is not, and should not be construed as, an offer or a commitment by RL or any of its affiliates to enter into a transaction. This document does not constitute investment advice and nor is any information provided intended to offer sufficient information such that is should be relied upon for the purposes of making a decision in relation to whether to acquire any financial products. The information and opinions contained in this document have been compiled or arrived at from sources believed to be reliable, but no representation or warranty, express or implied, is made as to their accuracy, completeness or correctness.

The information contained in this document is not to be relied upon by the recipient as authoritative or taken in substitution for the exercise of judgement by any recipient. Any opinions, forecasts or estimates herein constitute a judgement of RL as at the date of this document, and there can be no assurance that future results or events will be consistent with any such opinions, forecasts or estimates. All opinions expressed in this document are subject to change without notice.

To the extent permitted by law, neither RL, nor other legal entities in the group to which it belongs accept any liability whatsoever for any direct or consequential loss howsoever arising from any use of this document or its contents or otherwise arising in connection therewith.

Insofar as permitted by applicable laws and regulations, RL or other legal entities in the group to which it belongs, their directors, officers and/or employees may have had or have a long or short position or act as a market maker and may have traded or acted as principal in the securities described within this document (or related investments) or may otherwise have conflicting interests. This may include hedging transactions carried out by RL or other legal entities in the group, and such hedging transactions may affect the value and/or liquidity of the securities described in this document. Further it may have or have had a relationship with or may provide or have provided corporate finance or other services to companies whose securities of related in the securities in this document. Further, internal and external publications may have been issued prior to this publication where strategies may conflict according to market conditions at the time of each publication.

This document may not be reproduced, distributed or published, in whole or in part, for any purpose, except with the prior written consent of RL. By accepting this document you agree to be bound by the foregoing restrictions. The distribution of this document in other jurisdictions may be restricted by law and recipients of this document should inform themselves about, and observe any such restrictions.

A summary of the methodology can be found on our website

© Rabobank London, Thames Court, One Queenhithe, London EC4V 3RL +44(0) 207 809 3000